CAN DATA AND TRANSPARENCY RESTORE PUBLIC TRUST IN MAINSTREAM JOURNALISM?

Roberto Rocha CBC News @robroc

Quebec driving increase in Canada's bilingualism rate, census figures show

45% of Quebecers declared they speak both official languages in 2016

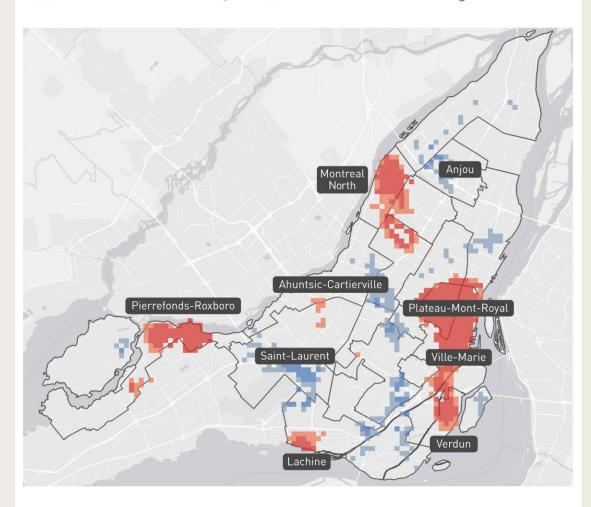
Roberto Rocha · CBC News · Posted: Aug 02, 2017 9:17 AM ET | Last Updated: August 2, 2017



The proportion of native French speakers in Quebec has gone down slightly, from 79.7 per cent of the population to 78.4 per cent. (Jean-Christophe/AFP/Getty Images)


Where water mains broke the most and the least since 2000

More breaks than average Fewer breaks than average





SOURCE: City of Montreal



Saint-Sulpice Seminary

130 Notre-Dame Street W.

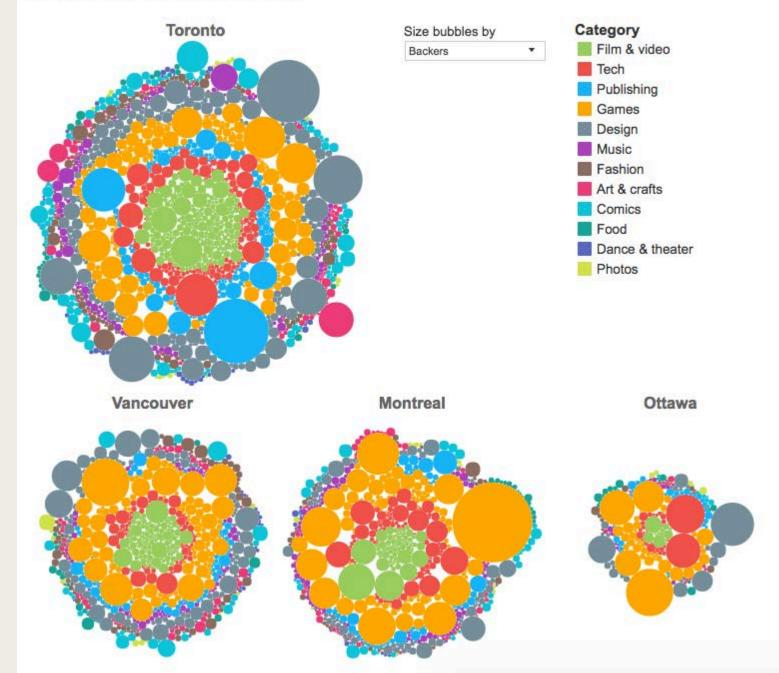
Built around 1687 | Architect(s) : François Dollier de Casson

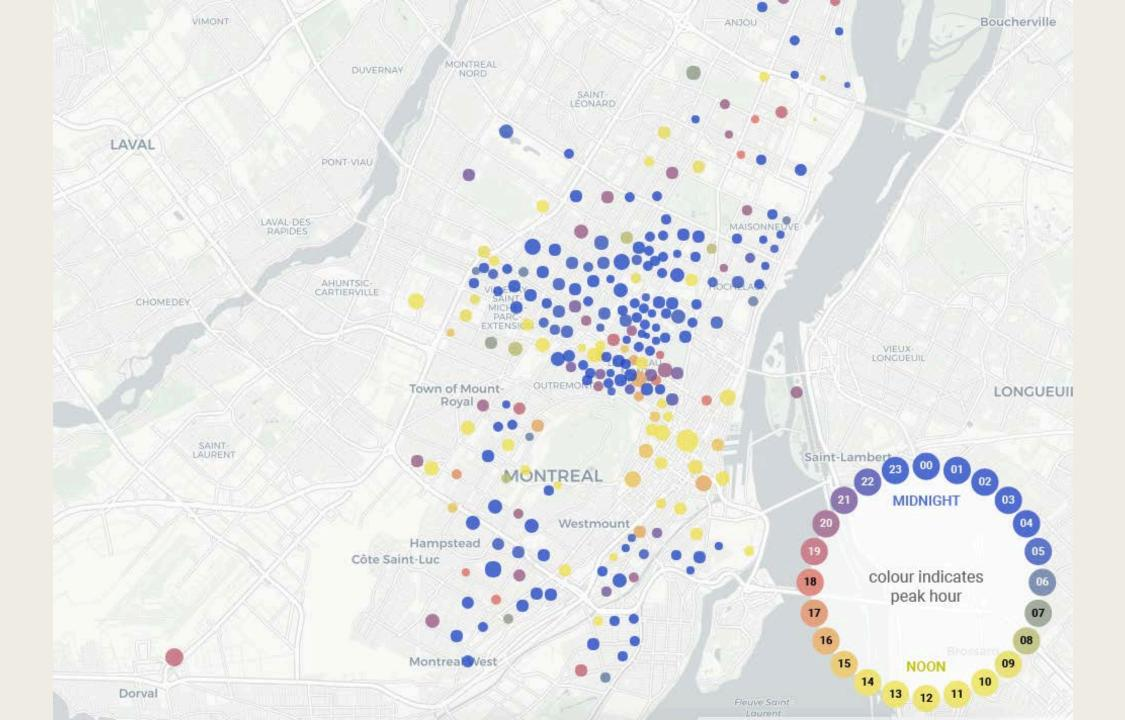


Photo : Martin Thibault/Radio-Canada

This discreet building is the most important monument in the city that's still occupied by the original owner, the Society of the Priests of Saint-Sulpice (the Sulpicians). The Sulpicians were the seigneurs of Montreal for a century and this seminary was a symbol of their power. "It's one of the rare examples of French classical architecture in a colonial context and we are fortunate to still have it," Lachapelle says

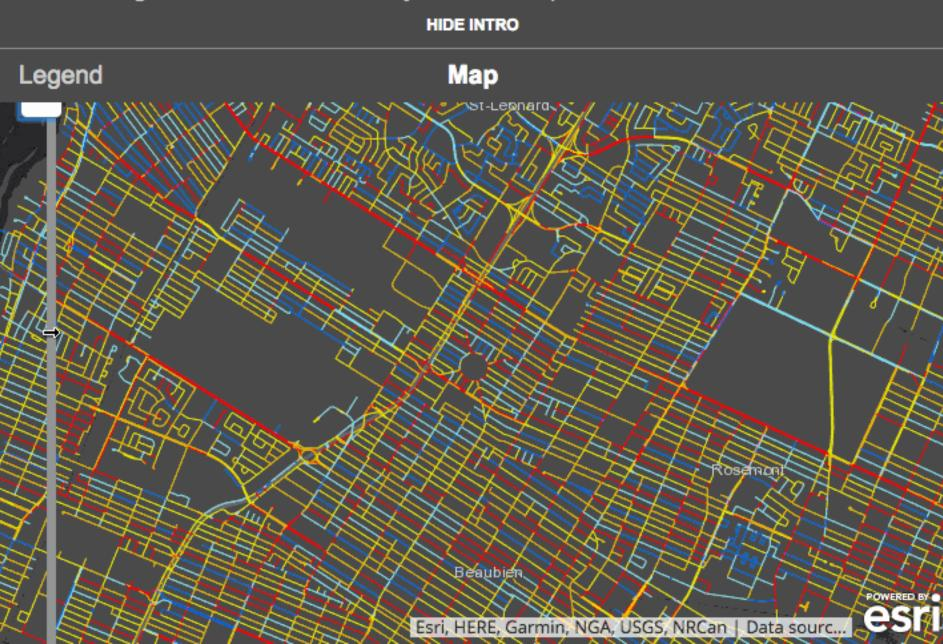
Kickstarter projects by city

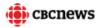




Montreal road conditions, 2010-2015

Left: 2010; Right: 2015. Some streets may have been repaved since.





DEADLY FORCE: FATAL ENCOUNTERS WITH POLICE IN CANADA, 2000-2017

Filter by race/ethnicity -				Service de police de la Ville de Montréal				
Filter by province			-	Filter by year				
Filter by type								
ALL			ARM	ED	UNARMED			
	wing 32 profiles result of your filtered selections				RESET			
Farshad Mohammadi Jan 6, 2012 Que.	Jean- François Nadreau Feb 16, 2012 Que.	Robert Hénault Jul 26, 2013 Que.	Abraham Havis Jul 31, 2013 Que.	Donald Ménard Nov 11, 2013 Que.	Alain Magloire Feb 3, 2014 Que.	René Gallant May 31, 2015 Que.	Sylva Beau Mar 12 Que.	
6		R		200	30	60		





Pierre Coriolan lup 27 2017



Jimmy Cloutier Jap 6 2017



Mar 6 2017



Noam Cohen lup 15 2017





Mario Hamel Jun 7 2011

Limoges lup 7, 2011





f

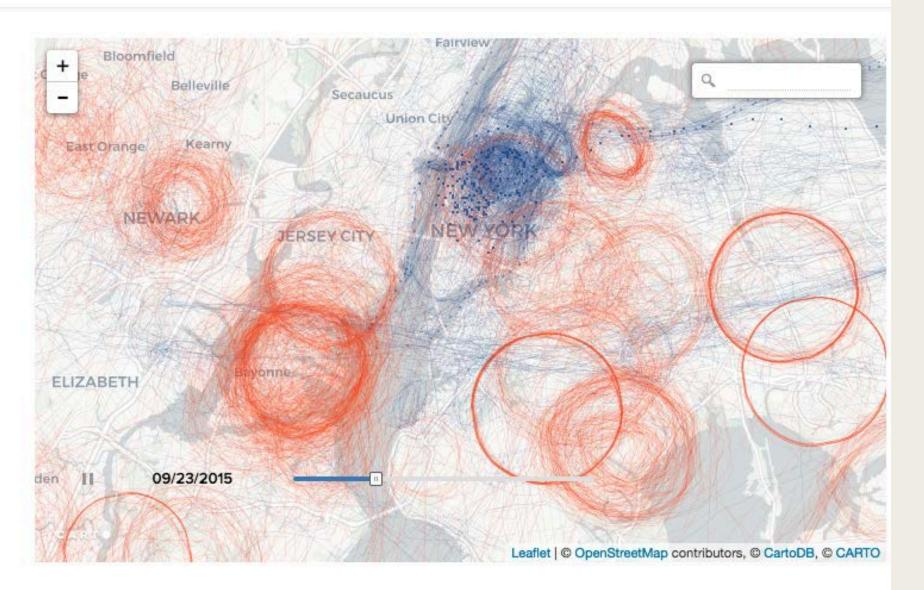
BUZZFEEDNEWS / REPORTING

OUTING BuzzFeed

Videos Quizzes

As/Is More ~

Tasty





PETER ALDHOUS / BUZZFEED NEWS



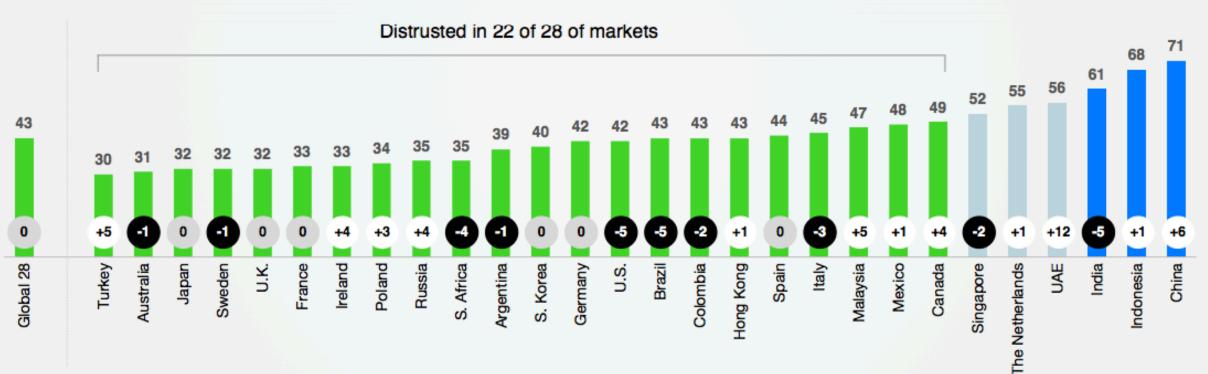
Bernard Parker, left, was rated high risk; Dylan Fugett was rated low risk. (Josh Ritchie for ProPublica)

Machine Bias

There's software used across the country to predict future criminals. And it's biased against blacks.

by Julia Angwin, Jeff Larson, Surya Mattu and Lauren Kirchner, ProPublica

May 23, 2016



Percent trust in media, and change from 2017 to 2018

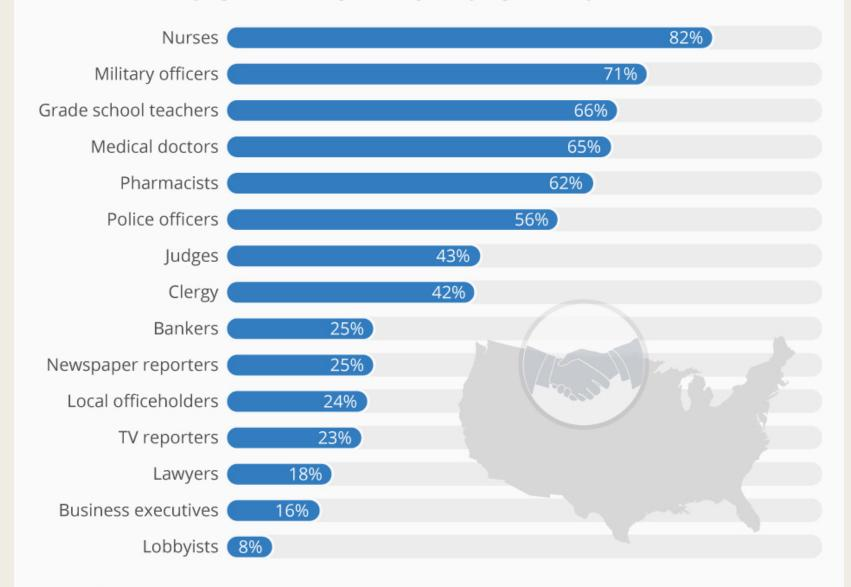
Source: 2018 Edelman Trust Barometer. TRU_INS. [MEDIA IN GENERAL] Below is a list of institutions. For each one, please indicate how much you trust that institution to do what is right using a nine-point scale where one means that you "do not trust them at all" and nine means that you "trust them a great deal." (Top 4 Box, Trust) General population, 28-market global total.

Media Now Least Trusted Institution

Distrust Neutral Trust Y-to-Y Change

America's Most And Least Trusted Professions

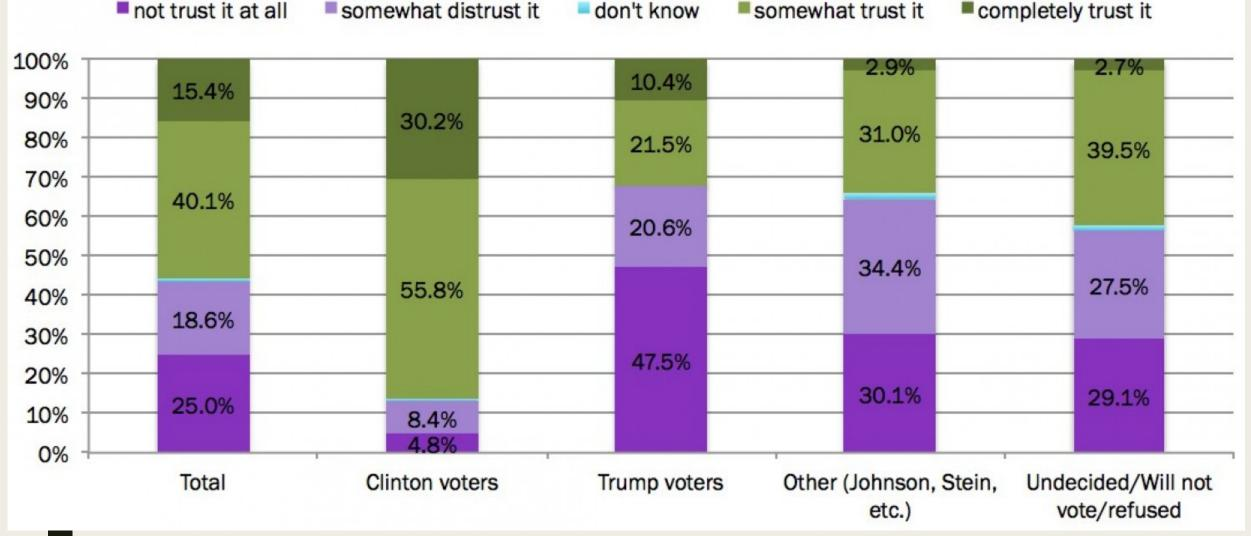
% of U.S. adults saying the following have high/very high honesty and ethical standards*



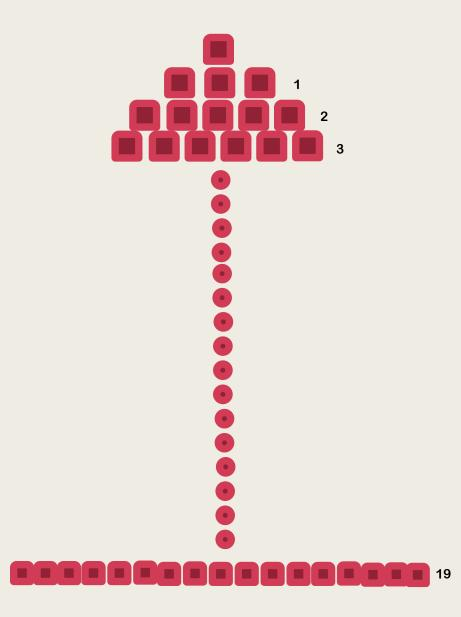


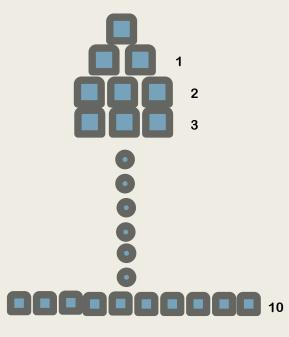


How much do you trust the data about the economy that is reported by the federal government? Do you...?



Marketplace-Edison Research, 2016





"It seems to be pretty clear that false information outperforms true information."

Soroush Vosoughi, data scientist, MIT

Emergent A real-time rumor tracker. HOME - CULTURE - BUSINESS - WORLD - US - VIRAL - APPLE

Q

False

Claim: An 85-year-old woman was arrested for making fur coats out of her neighbors' cats

lt's a hoax.

Tagged: Animals Fake News Hoaxes Texas

Resolved: snopes.com Added Jan 7

It was false from the moment it was published, but Snopes offered a debunking.

Originating Source: worldnewsdailyreport.com Added Jan 7

This is a a fake news article from World News Daily Report, a site which only publishes hoaxes.

Sources Tracked: 5 Total Shares: 336,090 For 2 ● Against Agains



The Washington Post

The Washington Post Democracy Dies in Darkness

4

The Intersect

Ш

What was fake on the Internet this week: Why this is the final column

By Caitlin Dewey December 18, 2015 💟 Email the author




(Giphy)

The long read

How statistics lost their power - and why we should fear what comes next

William Davies. The Guardian, Jan 19, 2017



The Oatmeal, theoatmeal.com/comics/believe



Jennifer Brandel Follow

Accidental journalist turned CEO of a tech-enabled company called Hearken. Founder of @WBEZCuriousCity Find me: @JenniferBrandel @wearehearken wearehearken.com Apr 19, 2016 · 12 min read

A serious problem the news industry does not talk about

Ask anyone working in a newsroom what they think of their audience, and you'll hear a variety of answers. Over the past couple of years, <u>Andrew Haeg</u> and I have been asking that very question of hundreds of reporters, editors and producers in newsrooms around the world. I'm not one to manufacture an emergency, but the answers we're hearing are pretty troubling. What they're saying points to a very serious problem:

The culture of journalism breeds disdain for the people we're meant to be serving, i.e., the audience.

"Great unwashed masses."

"If we gave the audience what they wanted, they'd ask for crap!"

"Our audience are idiots."

While Trust in Platforms Declines, Trust in Journalism Rebounds

Percent trust in each source for general news and information, 2012 to 2018 59 56 Journalism 54 54 54 54 54 53 53 53 51 51 50 Platforms 2012 2013 2014 2015 2016 2017 2018

Source: 2018 Edelman Trust Barometer. COM_MCL. When looking for general news and information, how much would you trust each type of source for general news and information? Please use a nine-point scale where one means that you "do not trust it at all" and nine means that you "trust it a great deal." (Top 4 Box, Trust), question asked of half of the sample. General population, 25-market global total.

 Average trust in traditional and online-only media

Average trust in search engines and social media platforms

Journalism More Trusted Than Platforms in 21 Countries

Gap in trust in journalism vs. platforms

Journalism More Trusted % Trust in 59 61 53 52 66 67 66 Journalism 19 19 18 17 17 17 14 12 11 8 Gap 0 0 0 -1 -1 % Trust in 51 33 33 35 36 53 42 68 37 62 62 64 58 40 47 43 40 54 54 53 49 48 51 73 47 46 Platforms Argentina France S. Africa Poland Malaysia Ireland Canada Italy China Spain Japan Russia S. Korea India UAE Brazil Australia ĽK. Colombia Germany The Netherlands Singapore U.S. Hong Kong ndonesia Sweden Global 28

Source: 2018 Edelman Trust Barometer. COM_MCL. When looking for general news and information, how much would you trust each type of source for general news and information? Please use a nine-point scale where one means that you "do not trust it at all" and nine means that you "trust it a great deal." (Top 4 Box, Trust), question asked of half of the sample. General population, 28-market global total.

Average trust in traditional and online-only media

Average trust in search engines and social media platforms

> Platforms More Trusted

> > -3

68

Mexico

-13

55

Turkey





Full Results | Exit Polls | Trump's Cabinet

Fact-Checking Can Change Views? We Rate That as Mostly True



Brendan Nyhan @BrendanNyhan NOV. 5, 2016



Do People Actually Learn From Fact-Checking? Evidence from a longitudinal study during the 2014 campaign

Brendan NyhanJason ReiflerDept. of GovernmentDept. of PoliticsDartmouth CollegeUniversity of Exeternyhan@dartmouth.eduj.reifler@exeter.ac.uk

November 30, 2016

Abstract

Though fact-checking's prominence has grown in recent years, little is known about public attitudes towards the format or how fact-checking exposure affects the accuracy of people's beliefs about controversial political issues. In the current political environment, it is especially important to understand whether fact-checking can effectively counter incorrect and misleading claims made by politicians. To assess fact-checking's influence on factual beliefs, we randomly exposed a representative panel of Americans to receive fact-checking or placebo content over multiple survey waves during the 2014 campaign. Our findings indicate that fact-checking exposure significantly increases the accuracy of people's beliefs, especially among individuals with high political knowledge. We find only limited evidence that these effects vary by whether the fact-check is politically congenial to respondents. While Republicans feel less positively about fact-checking than Democrats, fact-checking improves belief accuracy among Republicans and Democrats for both belief-consistent and belief-inconsistent items.





"When the intention is to engage with general, non-specialist audiences, there is no substitute for going and talking to the people with whom these arguments are designed to connect."

British Future. How to Talk About Immigration, 2014

Alan Rusbridger on open journalism at the Guardian: 'Journalists are not the only experts in the world' - video



BuzzFeedNews/everything

An index of all our open-source data, analysis, libraries, tools, and guides.

Table of Contents

- Data and Analyses
- Standalone Datasets
- Libraries and Tools
- Guides

Data and Analyses

Date	Description	Repo(s)	Article(s)
2018- 03-02	Analysis of diversity in the dialogue of Best Picture–nominated films	D	O
2018- 02-23	Analysis of Olympic figure skating scores	Ð	O
2018- 02-08	Data and analysis for "The Edge" (re. figure skating)	Ð	O
2018- 01-31	Analysis of the text of every State of the Union address	Ð	O

Analysis

What is the total number of fatalities?

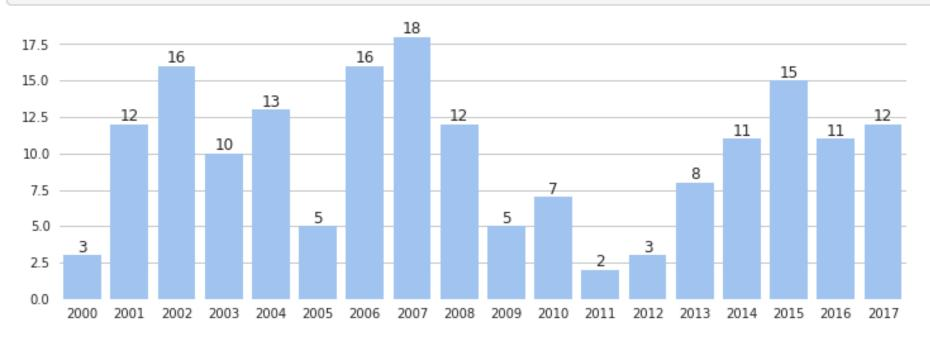
In [10]: len(fatalities)

Out[10]: 179



In [11]: fatalities['death_year'] = fatalities.death_datetime.apply(lambda x: gpd.pd.to_datetime(x).year)

In [12]: charts.bar(fatalities.death_year.value_counts(), figwidth=12)




Who are the victims?

github.com/datadesk/street-racing-analysis



The Washington Post Democracy Dies in Darkness



Politics • Analysis

--



Interpretation of the news based on evidence, including data, as well as anticipating how events might unfold based on past events

was a nael

By Philip Bump April 17 at 9:35 AM 🔀 Email the author



BREAKING: Undercover Video Exposes Washington Post's Hidden Agenda

by Staff Report

November 27, 2017

in Press Releases / Video / Top Stories / #AmericanPravda / Journalism / #FakeNews

BREAKING: Undercover Video Exposes Washington Post's Hidden Agend... 🕓 🦽

DAN LAMOTHE, NATIONAL SECURITY REPORTER, WASHINGTON POST

And then there's like the other side of it that's like the opinion from God, the Washington Post institutional voice and that's the editorial.



https://www.projectveritas.com/2017/11/27/breaking-undercover-video-exposes-washington-posts-hidden-agenda/





 \sim

The fixes, to me seem both obvious & unlikely:

1. massive, resourced, deliberate media literacy campaign

 abandoning needless convention (editorial boards, perhaps)

 emphasis on fairness, not nonexistent "objectivity"

 radical transparency about how we do what we do

12:39 PM - 29 Nov 2017



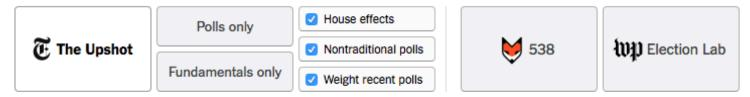
Elections 2014: Make Your Own Senate Forecast

By JOSH KATZ, WILSON ANDREWS and JEREMY BOWERS

Control of the Senate is up for grabs in this year's midterm elections. We at The Upshot created Leo, a statistical model that combines polling, fund-raising data and other variables to forecast win probabilities in each race. But perhaps you can do better.

Below, we let you tweak Leo's settings, explore the effect of different assumptions and create your own forecast. You can submit one set of predictions or a new forecast every day — or anything in between. After the elections are over, we'll award the best forecaster the coveted Upshot Cup for Excellence in Election Forecasting.

1. CHOOSE A STARTING POINT



2. FINE-TUNE YOUR PICKS

Make your forecast by clicking states or moving sliders to rate each race.



3. YOUR SENATE FORECAST

YOUR FORECAST SAYS . . .

75% Chance of Republican control



PressThink

Flickr

Show your work: The new terms for trust in journalism

The transparency movement has finally come of age. Power has shifted to the users. Their trust has to be earned in different ways now.

31 DEC 2017 3:57 PM 📍 🕚



Thank you.